

American Pie

BLOCK OF THE MONTH

Featuring Dots & Stripes

Designed by Wendy Sheppard for QT Fabrics

Finished Quilt Size: 571/2" x 741/2"





PATTERN ONLY

FOR SALE PATTRN 4143 Wholesale Price: \$10.00

Pattern cover will show this quilt image. 6 Pattern minimum AMERICAN PIE BOM PATTERN





Confident Beginner

FABRICS

P4143 ALL BOLTS AMERICAN PIE BOM FABRICS

P4143 ALL 16542 52656 4



BACKING ONLY 28893 K 4¾ YARDS 4 BOLTS

SHOP KIT

SKILL LEVEL:

FOR SALE Shop Kit 4143 Wholesale Price: \$30.00 SHOP KIT SHIPS MARCH 15[™]

AMERICAN PIE BOM SHOP KIT SHOP KIT 4143 01E 16542 52654 0

Shop Kit details on back



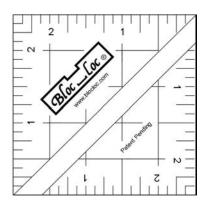


Featuring Dots & Stripes

Designed by Wendy Sheppard for QT Fabrics

Finished Quilt Size: 57½" x 74½"

RECOMMENDED BLOC LOC RULERS:



Bloc-Loc 2.5" HST Ruler

016542221254

BLOCLOC HSQTRI HST25 03E HALF SQUARE TRIANGE RULERS HST 2.5" RULER Price: \$8.75



Bloc-Loc 2" x 4" Flying Geese Ruler

016542224477


BLOCLOC FLYGEE FG24 03E FLYING GEESE SQUARE UP RULERS 2"X4" RULER #FG2X4

Price: \$12.75

RECOMMENDED CREATIVE GRID RULERS: (Not distributed by QT Fabrics)

Creative Grids = CGR212 = 2½" x 12½" Ruler

Creative Grids = CGR412 = 4½" x 12½" Ruler



- Clover 28mm Rotary Cutter
- Plastic bags with white writing block
- Post-it notes and pins to keep piece cuts together

Suggestion: Use a 3-ring binder with plastic page protectors to organize pieces!

SHOP KIT CONTENTS

- DIGITAL QUILT 4143 American Pie BOM Quilt
- FOR SALE PATTRN 4143 American Pie BOM
- One 11" x 17" American Pie BOM Shop Poster
- Shop Guide— printed PDF of general guides, class tips, add-on sales, fabric cutting chart, fabric key.



Digital Quilt Top (will print actual size)



Promotional Poster

SHOP KIT SHIPS MARCH 15th

AMERICAN PIE Block of the Month Features:

- Shop kit arrives early (March 15th)
- 6 Month Program Confident beginner skill level
- Digital tool kit for shop promotion via in-shop, email, newsletters, and social media
- Quilt coloring sheet with fabric labels
- Sign Up Sheet
- Graphics for easy sharing
- Quilt-along with Wendy Sheppard on Ivory Spring Blog
- Social media support | #QTAmericanPieBOM








Featuring Dots & Stripes

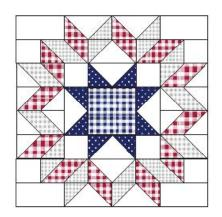
QUILT BREAKDOWN

Designed by Wendy Sheppard for QT Fabrics Finished Quilt Size: 571/2" x 741/2"

Month 1


Flying Geese and Parallelograms

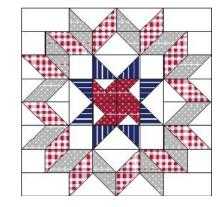




Month 2


Using Quarter-Square-Triangles to make Split Half-Square-Triangles






Month 3

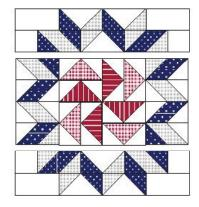
Star-in-a-Star or Rising Star block






Month 4

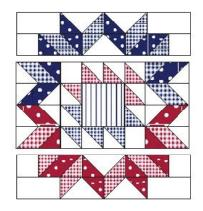
Flying Geese Pinwheel block

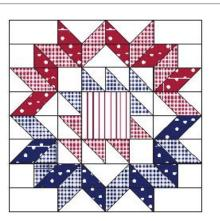




Month 5

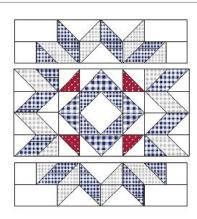
Using Half-Square-Triangles

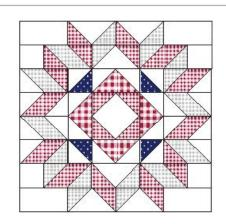


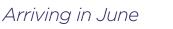


Month 6


Square-in-a-Square block







Block-of-the-Month Featuring Dots & Stripes





800.876.2756 QTFabrics.com

@QTFabrics | @ivory_spring

#QTAmericanPieBOM